

More Precision

optoNCDT // Laser displacement sensors (triangulation)



optoNCDT 1x20

Miniature laser sensors for serial applications

from page 14



Model	Technology	Measuring range	Repeatability	Linearity
optoNCDT 1220		10 - 500 mm	1 <i>µ</i> m	0.10 %
optoNCDT 1320		10 - 500 mm	1 <i>µ</i> m	0.10 %
optoNCDT 1420		10 - 500 mm	0.5 <i>µ</i> m	from 0.08 %
optoNCDT 1420LL		10 - 50 mm	0.5 <i>µ</i> m	from 0.08 %
optoNCDT 1420CL1		10 - 50 mm	0.5 <i>µ</i> m	from 0.08 %

optoNCDT 1900




High performance sensors for precision automation from page 24

Model	Technology	Measuring range	Repeatability	Linearity
optoNCDT 1900		2 - 500 mm	0.1 <i>µ</i> m	from 0.02 %
optoNCDT 1900LL		2 - 50 mm	0.1 <i>µ</i> m	from 0.02 %

Smart laser sensors for precise measurements optoNCDT 1900



designed for advanced AUTOMATION



Next-generation laser sensors

The optoNCDT 1900 laser sensors are used for dynamic displacement, distance and position measurements and offer a unique combination of performance, design and integration capability. The integrated high-performance controller enables fast and highly precise processing and output of measurement values. These innovative sensors are used whenever maximum precision is combined with the latest technology, e.g., in sophisticated automation, automotive production, 3D printing and coordinate measuring machines.

Advanced Surface Compensation -

The intelligent exposure control for demanding surfaces

The optoNCDT 1900 laser sensors are equipped with an intelligent surface control feature. Innovative algorithms enable stable measurement results even on demanding surfaces where changing reflections occur. Furthermore, these new algorithms compensate for ambient light up to 50,000 lux. Therefore, these are the sensors with the highest resistance to ambient light in their class and can even be used in strongly illuminated environments.

heir class and can even be used

Industrial Ethernet for easy integration

The latest optoNCDT 1900 laser triangulation sensors are also available with integrated Industrial Ethernet interface. Depending on the model, you can integrate the full sensor performance into your PLC directly via EtherCAT, EtherNet/IP or PROFINET without any additional interface module. You benefit from real-time data without time delay as well as reduced installation and wiring effort.







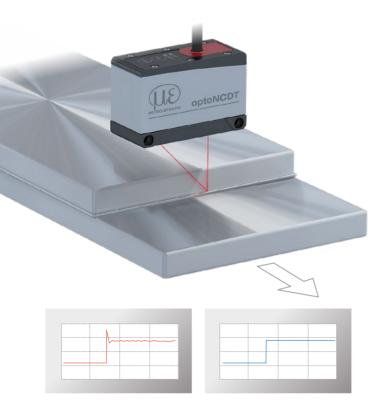
The sensor parameters can be set directly via Industrial Ethernet or still via web interface. For high speed measurements, the sensor offers an Oversampling feature which allows, depending on the fieldbus, measurement data to be detected or transmitted eight times faster than the bus cycles.

Advanced Surface Compensation

With rapidly changing surfaces, the exposure

control enables reliable measurement results.

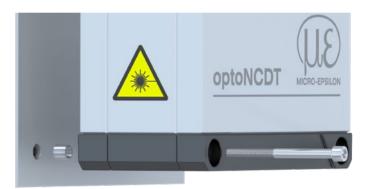
Model	Technology	Measuring range	Repeatability	Linearity
optoNCDT 1900		2 - 500 mm	0.1 <i>µ</i> m	from 0.02 %
optoNCDT 1900LL		2 - 50 mm	0.1 <i>µ</i> m	from 0.02 %



The two-step measurement value averaging enables smooth signal courses when measuring edges (right). Otherwise, interfering signals occur (left).

Highest stability based on intelligent signal optimization

For the first time, a two-step measurement value averaging feature is available to optimize the signal. This enables a smooth signal at edges and steps. Especially for high speed measurements of moving parts, measurement averaging enables a precise signal course.



Patented installation Easy mounting and high repeatability when replacing the sensor

Simple mounting and initial operation

Mounting the sensor using fitting sleeves automatically aligns the sensor in the correct position. This enables both easy sensor replacement and even higher precision in solving measurement tasks. Thanks to its small dimensions, the laser sensor can also be integrated in confined spaces.


Application examples



Distance measurement of print heads



Thickness measurement of electrode film



Wear inspection of wheel tires

optoNCDT 1900 with integrated Industrial Ethernet interface (General technical data)





Model		ILD1900-xx with integrated Industrial Ethernet interface		
Measuring rate [1]		7 adjustable stages: 10 kHz / 8 kHz / 4 kHz / 2 kHz / 1 kHz / 500 Hz / 250 Hz		
Temperature stability [2]		±0.005 % FSO / K		
Light source		Semiconductor laser \leq 1 mW, 670 nm (red) with laser class 2		
Laser class		Class 2 in accordance with IEC 60825-1: 2014 (Class 3 available on request)		
Supply voltage		11 30 VDC or PoE		
Power consumption		< 3 W (24 V)		
Signal input		1 x HTL/TTL Laser on/off		
Digital interface		EtherCAT / EtherNet/IP / PROFINET		
Connection		integrated pigtail 0.3 m with 12-pin M12 plug; optional extension to 3 m / 6 m / 9 m (see accessories for suitable connection cables)		
Temperatura ranga	Storage	-20 +70 °C (non-condensing)		
Temperature range	Operation	0 +50 °C (non-condensing)		
Shock (DIN EN 60068-2-27)		15 g / 6 ms in 3 axes		
Vibration (DIN EN 60068-2-6))	30 g / 20 500 Hz		
Protection class (DIN EN 605	529)	IP67		
Material		Aluminum housing		
Weight		possible via fieldbus		
Control and indicator elemen	its ^[3]	Select key: factory settings, switching the operation mode; web interface for setup: application-specific presets, peak selection, video signal, freely selectable averaging possibilities, data reduction, setup management; 1 x color LED for power / status; 2 x color LEDs for fieldbus status		

^[1] Maximum measuring rate depending on fieldbus and bus cycle time; factory settings: measuring rate 4 kHz, median 9

^[2] In the mid of the measuring range; the specified value is only achieved by mounting on a metallic sensor holder. Good heat dissipation from the sensor to the holder must be ensured. ^[3] Connection to PC via network cable (with EtherCAT: sensor in Ethernet setup mode)

Technical data optoNCDT 1900

Laser point - optoNCDT 1900 / Measuring ranges 2 - 25

Model		ILD1900-2	ILD1900-6	ILD1900-10	ILD1900-25
Measuring range		2 mm	6 mm	10 mm	25 mm
Start of measuring range		15 mm	17 mm	20 mm	25 mm
Mid of measuring range		16 mm	20 mm	25 mm	37.5 mm
End of measuring range		17 mm	23 mm	30 mm	50 mm
Linearity [1]		$<\pm1\mu m$	$<\pm1.8\mu{ m m}$	$<\pm 2\mu m$	$<\pm5\mu{ m m}$
		$<\pm0.05$ % FSO	< ±0.03 % FSO	< ±0.02 % FSO	< ±0.02 % FSO
Repeatability [2]		< 0.1 µm	< 0.25 µm	< 0.4 <i>µ</i> m	< 0.8 µm
	SMR	60 x 75 μm	85 x 105 μm	115 x 150 μm	200 x 265 μm
l :	MMR	55 x 65 µm	57 x 60 μm	60 x 65 µm	70 x 75 μm
Light spot diameter [3] EN	EMR	65 x 75 μm	105 x 120 μm	120 x 140 <i>µ</i> m	220 x 260 μm
	smallest Ø	55 x 65 μ m with 16 mm	57 x 60 μm with 20 mm	60 x 65 μ m with 25 mm	65 x 70 μm with 35 mm
Permissible ambient light			50,0	00 lx	

^[1]FSO = Full Scale Output; the specified data apply to white, diffuse reflecting surfaces (Micro-Epsilon reference ceramic for ILD sensors)

 $^{\mbox{\scriptsize [2]}}$ Typical value with measurements at 4 kHz and median 9

 $[3] \pm 10 \%$; SMR = Start of measuring range; MMR = Mid of measuring range; EMR = End of measuring range Light spot diameter determined using a point-shaped laser with Gaussian fit (full 1/e² width); for ILD1900-2: determined with emulated 90/10 knife-edge method

Laser point - optoNCDT 1900 / Measuring ranges 50 - 500

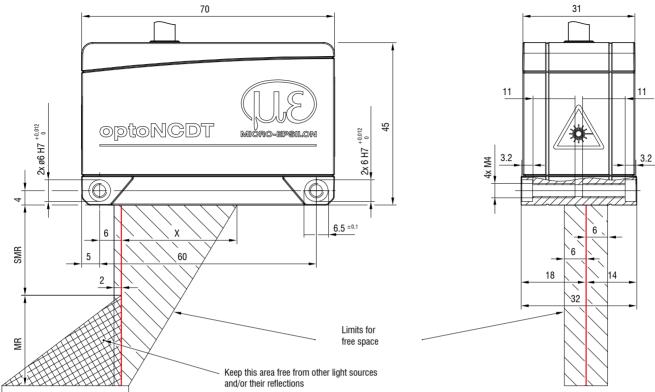
Model		ILD1900-50	ILD1900-100	ILD1900-200	ILD1900-500
Measuring range		50 mm	100 mm	200 mm	500 mm
Start of measuring range		40 mm	50 mm	60 mm	100 mm
Mid of measuring range		65 mm	100 mm	160 mm	350 mm
End of measuring range		90 mm	150 mm	260 mm	600 mm
Lippority [1]		$<\pm10\mu{ m m}$	$<\pm30\mu{ m m}$	$<\pm100\mu{ m m}$	$<\pm400\mu{ m m}$
Linearity [1]		< ±0.02 % FSO	< ±0.03 % FSO	< ±0.05 % FSO	< ±0.08 % FSO
Repeatability [2]		< 1.6 µm	$< 4 \mu m$	< 8 µm	< 20 40 µm
	SMR	220 x 300 μm	310 x 460 <i>µ</i> m		
Light an at diamatar [3]	MMR	95 x 110 μm	140 x 170 μm	950 x 1200 μm	950 x 1200 μm
Light spot diameter ^[3]		260 x 300 μm	380 x 410 μm		
	smallest Ø	85 x 90 μ m with 55 mm	120 x 125 μ m with 75 mm	-	-
Permissible ambient light		50,000 lx	30,000 lx	10,000 lx	10,000 lx

^[1] FSO = Full Scale Output; the specified data apply to white, diffuse reflecting surfaces (Micro-Epsilon reference ceramic for ILD sensors)

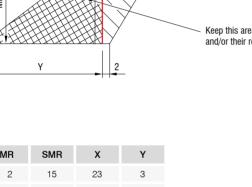
^[2] Typical value with measurements at 4 kHz and median 9

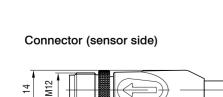
 $^{[3]}\pm 10^{\circ}$; SMR = Start of measuring range; MMR = Mid of measuring range; EMR = End of measuring range Light spot diameter determined using a point-shaped laser with Gaussian fit (full 1/e² width); for ILD1900-2: determined with emulated 90/10 knife-edge method

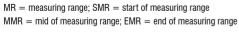








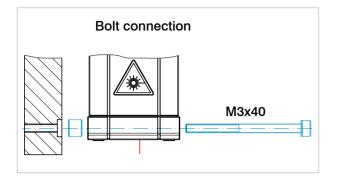


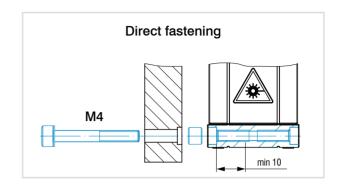


47.5

(Dimensions in mm, not to scale)

Installation options





Accessories for optoNCDT 1900/1910

Power supply unit

PS2020 (power supply 24 V / 2.5 A, input 100 - 240 VAC, output 24 VDC / 2.5 A, mounting onto symmetrical standard rail 35 mm x 7.5 mm, DIN 50022)

Protective film

Transparent protective film 52 x 15 mm for ILD1900

Protective housings

with air purge and cooling, see page 62

Article designation

ILD1900-	6	LL	CL3B	EtherCAT
				Interface No indication: RS422, current, voltage (standard) integrated fieldbus: EtherCAT, EtherNet/IP, PROFINET
			3B: on	c lass cation: class 2 (standard) request request
		Laser ty No indic LL: Lase	cation: Red laser point (standard)	
	Measu	ring range	in mm	
Series ILD1900: L	.aser disp	lacement	sensor fo	r Advanced Automation

Scope of supply

- I Sensor ILD1900/1910
- I Assembly instructions
- I Calibration protocol
- Accessories (2 pc. centering sleeves, 2 pc. M3 x 40)

Connection possibilities optoNCDT 1900

Connection possibilities for sensors with integrated cables

Cable diameter:	5.80 ±0.2 mm
Drag chain:	yes
Robot:	no
Temperature range:	-25 80 °C (moving)
	-40 80 °C (not moving)
Bending radius:	> 30 mm (fixed installation)
	> 75 mm (dynamic)

Sensor	Cables	Туре	Connection possibilities and accessories	
LD1900-xx ILD1900-xxLL ILD1910-xx	Integrated cable length 3 m	Open ends	Supply voltage connection Power supply unit PS2020 Interface module of RS422 to USB IF2001/USB IC2001/USB Interface module for Industrial Ethernet connection IF2035-PROFINET IF2035-EIP IF2035-EIP IF2035-EtherCAT	

Drag-chain suitable connection cables for sensors with pigtail

Cable diameter:	6.7 ±0.2 mm
Drag chain:	yes
Robot:	no
Temperature range: -:	25 80 °C (moving) (up to +105 °C for max. 3000 hrs)
	-40 80 °C (not moving)
Bending radius:	> 34 mm (fixed installation)
	> 67 mm (dynamic)

> 81 mm (drag chain)

Sensor	Cables	Туре	Connection possibilities and accessories
	Extension cable pigtail Length 3 m / 6 m / 9 m / 15 m Art. no. Designation 29011218 PC1900-3/OE 29011219 PC1900-6/OE 29011220 PC1900-9/OE 29011221 PC1900-15/OE	Open ends	Connection supply voltage PS2020 Interface module of RS422 to USB IF2001/USB IC2001/USB
			Interface module for Industrial Ethernet connection IF2035-PROFINET IF2035-EIP IF2035-EtherCAT
ILD1900-xx ILD1900-xxLL	Adapter cable for PC interface cardLength 3 m / 6 m / 9 m / 15 mArt. no.Designation		Interface card for synchronous data acquisition
ILD1910-xx	29011316 PC1900-3/IF2008 PCIE 29011317 PC1900-6/IF2008 PCIE 29011318 PC1900-9/IF2008 PCIE 29011319 PC1900-15/IF2008 PCIE	Sub-D	4-fold interface module from RS422 to USB IF2004/USB
	Adapter cable for sensor calculation Length 3 m / 6 m / 9 m / 15 m		Controller for D/A conversion and evaluation of up to 2 sensor signals
	Art. no. Designation 29011320 PC1900-3/C-Box 29011321 PC1900-6/C-Box 29011322 PC1900-9/C-Box 29011323 PC1900-15/C-Box	Sub-D	Dual Processing Unit
	Adapter cable for sensor calculation Length 2 m		Interface module for Ethernet connection of up to 8 sensors
	Art. no.Designation29011326PCE1900-3/M12	M12	IF2008/ETH

Robot-suitable connection cables

Cable diameter:	approx. 7.3 mm
Drag chain:	no
Robot:	yes
Temperature range:	-40 90 °C (moving)
	-50 90 °C (not moving)
Bending radius:	> 37 mm (fixed installation)
	> 73 mm (dynamic)

ensor Cables	Туре	Connection possibilities and accessories	
Extension cable pigtail Length 3 m / 6 m / 9 m / 15 m Art. no. Designation 29011404 PC1900R-3/OE 29011405 PC1900R-6/OE 29011406 PC1900R-9/OE 29011407 PC1900R-15/OE 01910-xx PC1900R-15/OE	Open ends	Connection supply voltage PS2020 Interface module of RS422 to USB IF2001/USB IC2001/USB Interface module for Industrial Ethernet connection IF2035-PROFINET IF2035-EIP IF2035-EIP IF2035-EIP	

Connection cables for sensors with integrated Industrial Ethernet interface

Cable diameter:	7.5 ±0.2 mm
Drag chain:	yes
Robot:	no
Temperature range:	-40 90 °C (moving)
	-50 90 °C (not moving)
Bending radius:	> 38 mm (fixed installation)

> 75 mm (dynamic)

Sensor	Cables	Туре		Connection possibilities and accessories	
ILD1900-xx-PROFINET ILD1900-xxLL-PROFINET ILD1900-xx-EtherCAT ILD1900-xx-EtherCAT ILD1900-xx-EtherNet/IP ILD1900-xxLL-EtherNet/IP	Connection cables PoE, laser On/Off hardware Length 3 m / 6 m / 9 m / 15 m Art. no. Designation 29011332 PC1900-IE-3/OE-RJ45 29011333 PC1900-IE-6/OE-RJ45 29011334 PC1900-IE-9/OE-RJ45 29011444 PC1900-IE-15/OE-RJ45	Open ends & RJ45	\rightarrow	Signal / Supply PoE	
	Connection cables PoE, laser On/Off Software Length 3 m / 6 m / 9 m / 15 m Art. no. Designation 29011338 PC1900-IE-3/RJ45 29011355 PC1900-IE-6/RJ45 29011356 PC1900-IE-9/RJ45 29011445 PC1900-IE-15/RJ45	RJ45	optional: PoE Switch ↓		

Other cables


Cable diameter:	6.7 mm
Drag chain:	yes
Robot:	no
Temperature range:	-40 80 °C
Bending radius:	> 27 mm (fixed installation)
	> 51 mm (dynamic)

Input	Cables		Туре	Connection possibilities and accessories	
2 x Sub-D (PC1900-x/ IF2008 PCIE)		Deferse the connection of sper Sub-D connector Designation IF2008-Y-adapter cable	Sub-D	Interface card for synchronous data acquisition IF2008PCIe / IF2008E 4-fold USB converter & parameter setting IF2004/USB	

Accessories optoNCDT

IF2035: Interface module for Industrial Ethernet connection


- Connection of RS422 or RS485 interfaces to PROFINET / Ethernet/IP / EtherCAT
- Synchronization output for RS422 sensors
- 2 network connections for different network topologies
- Data rate up to 4 MBaud
- 4-fold oversampling (with EtherCAT)
- Ideal for confined spaces due to a compact housing and DIN rail mounting



IF2008PCIe/IF2008E:

Interface card for synchronous data acquisition

- IF2008PCIe Basic PCB: 4 digital signals and 2 encoders
- IF2008E Expansion board: 2x digital signals, 2x analog signals and 8x I/O signals
- Absolutely synchronous data acquisition for multi-channel applications (e.g. for planarity or thickness measurement)



available from April 2024

Dual Processing Unit: Controller for D/A conversion and evaluation of up to 2 sensor signals

- Fast D/A conversion (16 bit, with a maximum of 100 kHz) of 2 digital input signals or calculation of 2 digital sensor signals
- Averaging functions and calculation of thickness, step, diameter, ovality and radial run out
- Trigger input
- Multi-function output
- Measurement value output via Ethernet, USB, analog output 4 ... 20 mA/
 0 ... 5 V / 0 ... 10 V / ±5 V / ±10 V (scalable via web interface)
- 2x switching outputs for sensor or Dual Processing Unit status
- Parallel data output via three output interfaces
- Two filter possibilities
- Post-linearization of measured values or calculated values
- Easy parameter setting via web interface (controller and sensors)



IF2008/ETH: Interface module for Ethernet connection of up to 8 sensors

- Integration of eight sensors or encoders with RS422 interface in Ethernet network
- Four programmable switching in-/outputs (TTL and HTL logic)
- Fast data acquisition and output up to 200 kHz
- Simple parameter set up via web interface



IC2001/USB Single-channel converter cable RS422/USB

- Conversion from RS422 to USB
- = 5-core interface cable without outer shield
- Easy sensor connection via USB
- Supports baud rates from 9.6 kBaud to 1 MBaud
- Ideal for integration into plant and machinery




IF2001/USB: Interface module from RS422 to USB

- Conversion from RS422 to USB
- Signals and functions such as laser on/off, switch signals and function output
- Supports baud rates from 9.6 kBaud to 12 MBaud
- Robust aluminum housing
- Easy sensor connection via screw terminals (plug and play)
- Parameter setting (converter and sensors) via software



IF2004/USB: 4-fold interface module from RS422 to USB

- Conversion of 4 digital signals (RS422) to USB
- 4x trigger inputs, 1x trigger output
- Synchronous data acquisition
- Parameter setting (converter and sensors) via software



Connection of 4 sensors via IF2008-Y-adapter cable

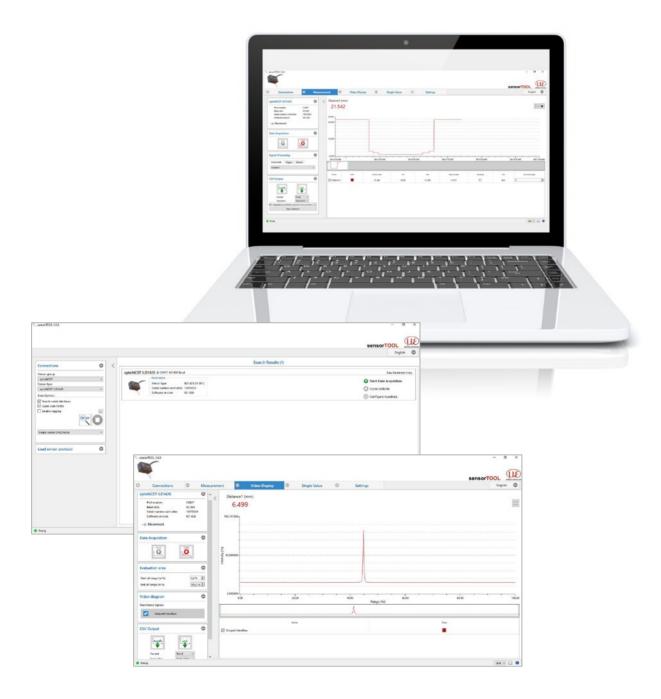
Protective housings for demanding environments **optoNCDT**

	SGH & SG	SGHF-HT model		
Protective housing Size S		Protective ho	ousing Size M	SGHF-HT Model
SGH	SGHF	SGH	SGHF	
(140 x 140) x 71 mm)	(180 x 140) x 71 mm)	(260 x 180 x 154 mm)
Water-resistant housing protects the sensor from solvents and detergents.	Ideal with high ambient temperatures. The integrated air cooling of the housing offers	Water-resistant housing protects the sensor from solvents and detergents.	Ideal with high ambient temperatures. The integrated air cooling of the housing offers	Water-cooled protective housing with window and compressed-air connection for measurement tasks in ambient temperatures up to 200 °C.
	optimum protection for the sensor.		optimum protection for the sensor.	Maximum temperature of cooling water T(max) = 10 °C Minimum water flow rate Q(min) = 3 liters/min
Size S suit	Size S suitable for		able for	Suitable for
ILD1750-2	0BL	ILD1750-500BL		ILD1710-50 / -50BL
ILD1750-2	ILD1750-200BL		50BL	ILD1710-1000 / -1000BL
ILD2300-2	ILD2300-2 / -2LL / -2BL		00	ILD1750-500BL
ILD2300-5	ILD2300-5 / -5BL		00	ILD1750-750BL
ILD2300-10 / -10LL / -10BL		ILD2310-1	0	ILD2300-200
ILD2300-20 / -20LL		ILD2310-2	0	ILD2300-300
ILD2300-50 / -50LL		ILD2310-40		ILD2310-10
ILD2300-1	ILD2300-100			ILD2310-20
				ILD2310-40
				ILD2310-50BL

Protective SGHF ILD1900					
4	ALL	available from April 2024			
Compact protective housing which is simply attached to the sensor. The protective housing has an air purge for cleaning the protective windows. It also cools the sensor.					
S	Suitable for				
ILD1900-2 / -2LL					
ILD1900-6 / -6LL					
ILD1900-10 / -10LL					
ILD1900-25 / -25LL					
ILD1900-50 / -50LL					
ILD1900-100					
IL	ILD1900-200				
IL	ILD1900-500				

sensorTOOL

The Micro-Epsilon sensorTOOL is a powerful software that is used to operate one or more optoNCDT sensors. The sensorTOOL can be used to access the sensor connected to the PC, display its complete data stream and save it in a file (in Excelcompatible CSV format). The sensor is configured via its web interface.



Free download

All software tools, drivers and documented driver DLL for easy integration of the sensors into existing or internally-generated software are available free of charge under www.micro-epsilon.de/download

Sensors and Systems from Micro-Epsilon



Sensors and systems for displacement, distance and position



Optical micrometers and fiber optics, measuring and test amplifiers



Sensors and measurement devices for non-contact temperature measurement



Color recognition sensors, LED analyzers and inline color spectrometers



Measuring and inspection systems for metal strips, plastics and rubber



3D measurement technology for dimensional testing and surface inspection



MICRO-EPSILON USA 8120 Brownleigh Dr. · Raleigh, NC 27617 / USA Phone +1/919/787-9707 · Fax +1/919/787-9706 me-usa@micro-epsilon.com · www.micro-epsilon.com